3D CoSeedis™

Modular multi-purpose 3D Cell Co-Culture System



www.biopply.com

3D CoSeedis™

New standards in 3D Co-Culture

3D CoSeedis[™] from abc biopply ag is a novel scaffold-free 3D cell co-culture system. It consists of a unique conical agarose matrix array (CAMA) that allows the formation of spheroidal and non-spheroidal cell aggregates and micro-organoids in a highly-reproducible and consistent manner. The conically shaped microwells within the array allow precise determination of aggregate volume and cell growth. Furthermore, the modular composition of the 3D system allows distance co-cultures and, consequently, the standardisation of protocols.

Key Features of 3D CoSeedis[™] Matrix

Modular Set-up

- Contact or distance co-cultures (fully separable)
- Serum, serum-reduced or serum-free conditions possible

Permeable Matrix

- Allows long term 3D culture of cell aggregates and micro-organoids
- Sufficient supply with nutrients, oxygen, and catabolites efficient disposal of toxic waste products
- Efficient use of physically separated feeder cells (distance co-culture)
- Cultivation in standard or defined media

Multi-purpose Applicability

- Applicable to various cell types (see Applicable Cell Systems)
- Supports the formation of aggregates of spheroidal and
- non-spheroidal cell types
- Highly reproducible cell aggregates and micro-organoids
- Suitable for high-throughput applications

Unique and easy Readout

- Easy and accurate quantification of cell aggregate/organoid volume over time
- Unique conical microwells correlate aggregate volume to cell number
- Integrated method for histological analysis (H&E, IHC, ISH, etc.)









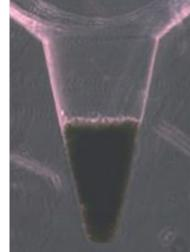
Applicable Cell Systems

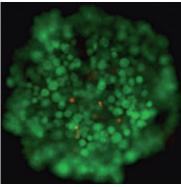
Tissue Type	Cell Type
Tumour / Cancer 1	Breast: BT-474, BT-549, MCF7, MDA-MB-231, T47D, rat MTPa ²
	Colon: WiDr
	Epidermoid carcinoma: A431
	Glioblastoma: GBM4, U251
	Hypopharynx: FaDu
	Liver: Hep3B, HepG2, Huh-7
	Lymphoma: U937
	Multiple myeloma: L363, U266
	Pancreas: MIA PaCa-2, Panc-1, PSN-1
	Prostate ³ : LNCap, PC-3, 22Rv1
	Esophageal adenocarcinoma: OE-19 ²
Mesenchymal stem cells ¹	Adipose tissue derived: Adipo-MSC
	Bone marrow derived: BM-MSC
Fibroblasts ¹	Breast cancer associated fibroblasts: BrCa-aF
Hematopoietic stem cells ¹	Cord blood derived: CD34+ HSC
Epithelial cells ¹	Lung: BEAS-2B, NBEC, FBEC
Osteogenic differentiation ^{1,2}	from BM-MSC
Chandragenia differentiations	


Chondrogenic differentiation¹ from BM-MSC

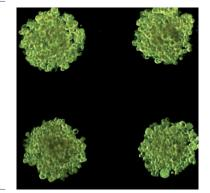
 A deep conical agarose microwell array for adhesion independent three-dimensional cell culture and dynamic volume measurement Andreas R. Thomsen et al., Lab Chip, DOI 10.1039/C7LC00832E.
 Modelling gastrointestinal cancer cell interaction with tumor stroma in a 3D microwell array Andreas R. Thomsen et al., poster presented at GBS 2017.

- ² Personal communication: Dr. A. R. Thomsen, Universitätsklinikum Freiburg, Germany.
- ³ Personal communication: Dr. C. Zamboglou, Univeristätsklinikum Freiburg, Germany.









About abc biopply ag

With 3D CoSeedisTM, abc biopply sets new standards in translational cell culture technologies. We implement standardised protocols that are fulfilling regulatory requirements without jeopardising cellular behaviour. Our unique solutions are validated by experts to shorten the transition from basic to clinical research and from crude to defined experimental conditions.

We support the development of standard applications and protocols, and the translation of your technology into commercial kits. Our services include development, manufacturing, marketing, and commercialisation processes for cellular and molecular technology platforms. Our solutions fulfil the requirements of both, pharmaceutical and clinical applications. applied biomedical concepts

www.biopply.com

Product Portfolio

Starter Kits

3D CoSeedis[™] Starter Kit

1 x 1 format (6 x 880 microwells per kit)(# 11-UB-V1117SK)6 matrices in the 1 x 1 format in matrix storage solution,2 x 6-well plates for culturing, Spatula, Protocol

3D CoSeedis[™] Starter Kit

2 x 2 format (6 x 200 microwells per kit) (# 22-UB-V1117SK) 6 matrices in the 2 x 2 format in matrix storage solution, 2 x 6-well plates for culturing, Spatula, Protocol

Co-culture Systems

3D CoSeedis™ Co-culture System

1 x 1 format (6 x 880 microwells per kit)(# 11-UB-V1117CCS)6 matrices in the 1 x 1 format in matrix storage solution,2 x 6-well plates for culturing, Protocol

3D CoSeedis[™] Co-culture System

2 x 2 format (6 x 200 microwells per kit) (# 22-UB-V1117CCS)
6 matrices in the 2 x 2 format in matrix storage solution,
2 x 6-well plates for culturing, Protocol

Micro-Tumour Systems

Standardised 3D CoSeedis[™] Co-culture System for the following tumour cells are currently developed and will be released soon (contact us for further details): Breast: BT-474, BT-549, MCF7, T47D · Colon: WiDr Epidermoid Carcinoma: A431 · Glioblastoma: U251 Liver: Huh-7, HepG2 · Lymphoma: U937 Pancreas: Panc-1 · Prostate: LNCap, PC-3 All our Tumour Systems are available with standardised feeder cells (MSC).

Micro-Organoid Histology Systems

Standardised 3D CoSeedis[™] Co-culture System for histological readouts. Under development (contact us for further details).

Single Cell Analysis Systems

Standardised 3D CoSeedis™ Co-culture System

for the analysis of dissociated single cells from aggregates and micro-organoids. Under development (contact us for further details).

Accessoires

3D CoSeedis™ Spatula

Spatula for matrix handling, sterile

abc biopply offeres customised standardisation services to implement your cell of choice into the **3D CoSeedis™ system**. Please contact us to discuss further details.

abc biopply ag

Weissensteinstrasse 81 4500 Solothurn Switzerland Phone +41 41 747 25 50 service@biopply.com www.biopply.com

Address Production / R & D / Logistics: abc biopply ag Gewerbestrasse 8 6330 Cham Switzerland

(# SPT-V1117)

applied biomedical concepts www.biopply.com





